MODEL A454C

4

Page 1

Extruded Aluminum Louver 4" Deep **35°** Drainable Straight Blades **Combination Adjustable**

STANDARD MATERIALS AND CONSTRUCTION

STANDARD MATE	RIALS AND CONSTRUCTION
FRAME:	.081" thk. (nominal) extruded aluminum 6063-T52/T6 alloy.
BLADES:	Stationary blades are made from .081" thk. (nominal)
	extruded aluminum 6063-T52/T6 alloy. Adjustable Blades
	are made from .125" thk. (nominal) extruded aluminum
	6063-T6/T52 alloy. Blades approximately 3 ¹ / ₂ " on centers.
LOUVER FACE:	Full width sill with head and blades contained within
	drain jambs.
LINKAGE:	Extruded aluminum, concealed in the channel out of
	the airstream. The pivots, which rotate in Celcon bearings,
	are .50" dia. plated and machined steel. The pivot is locked
	to the $\frac{5}{16}$ dia. aluminum linkage rod by a $\frac{1}{4}$ - 20 set screw
	with epoxy locking patch.
	.50" dia. aluminum "Pin-Lock" extrusion.
SEALS:	Extruded silicone rubber seals at blade edge. Foam on
	bottom blade. Stainless steel at jambs.
SCREEN:	(When indicated, in a removable frame)
	1⁄2" flattened aluminum, .051" thk.,
-or-	¹⁸ ⁄ ₁₆ aluminum mesh insect screen, .011" dia.,
-or-	¹ / ₂ " sq. mesh intermediate double crimped
	aluminum wire, .063" dia.
FINISH:	Mill.

OPTIONS

Finishes - Enamels, Epoxies, etc. Other screens available. Actuators - Electric, Pneumatic, Manual, etc.

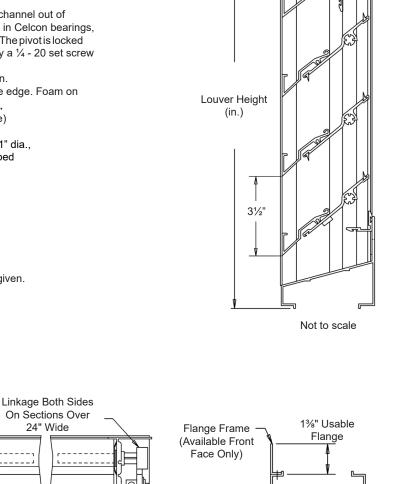
NOTES

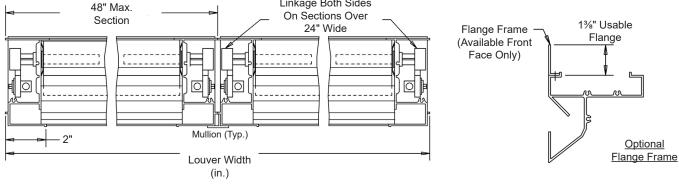
1. $\frac{1}{2}$ " nominal deduction will be made to the opening size given.

2. Approximate shipping weight 5.5 lbs./sq.ft.

LOUVER SIZES

Min Panel	Max Single Panel				
12"W x 12"H	48"W x 96"H				





Item # Q	Qty	Width	Height	Width	Height	Mullion	Туре	Location		
		Openir	ng Size	Louve	r Size	Mullion	Screens			Union Made
Arch. / Eng. :						EDR:		ECN:	Job:	
Contractor:										
Project:						Date:		DWN:	DWG:	

air balance Louve npers Louve UL Life Safety Products Division of Mestek Member of AMCA

airbalance.com

In the interest of product development, Air Balance reserves the right to make changes without notice. 450 Riverside Dr • Wyalusing PA, 18853 • Phone 570-746-1888 • Fax 570-746-9286

MODEL A454C

1200

Extruded Aluminum Louver 🔺 4" Deep 🔺 35° Drainable Straight Blades 🔺 Combination Adjustable

8.36 sq.ft. = 52% for 48"W x 48"H sample tested in accordance with AMCA Standard 500-L.

PERFORMANCE DATA

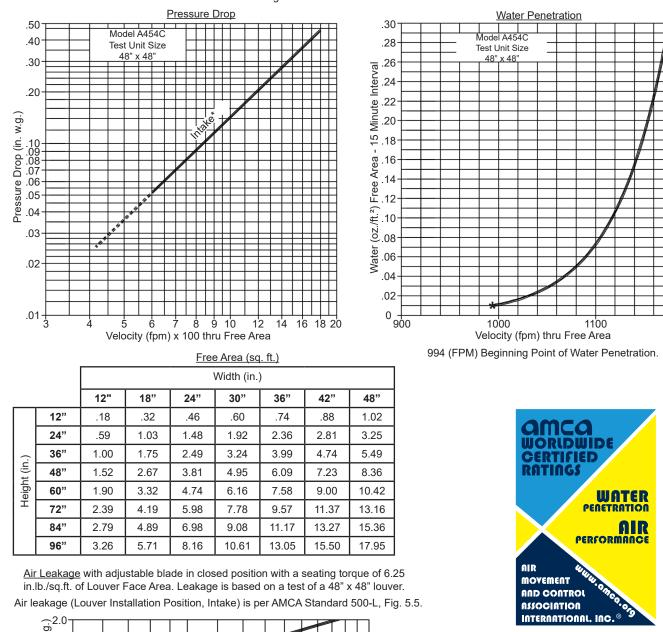
Pressure Drop:

.14 in. w.g. at 994 fpm (intake)

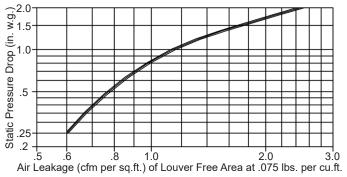
994 fpm

Free Area: Beginning Point of Water Penetration:

Ratings do not include the effects of a screen



Air Balance certifies that the Model A454C shown herein is licensed to bear the AMCA seal. The ratings shown are based on tests and procedures performed in accordance with AMCA Publication 511 and comply with the requirements of the AMCA Certified Ratings Program. The AMCA Certified Ratings Seal applies to Air Performance and Water Penetration Ratings only.



Dampers UL Life Safety Products Division of Mestek

Member of AMCA

airbalance.com