MODEL S1

STANDARD MATERIALS AND CONSTRUCTION

	TERIALS AND CONSTRUCTION
FRAME:	51⁄2" x 1⁄8" x 16 GA. galvanized steel hat channel. Flat 16 GA.
	galvanized steel head and sill for maximum free area on dampers
	less than or equal to 13" high.
BLADES:	16 GA. galvanized steel, single thickness, parallel action.
AXLES:	Plated solid steel stub.
BEARINGS:	Oil impregnated bronze.
LINKAGE:	Plated steel angle and crank plates with stainless steel pivots,
	in-jamb type or on-blade type.
STOPS:	18 GA. galvanized steel angles at head and sill.
BLADE SEALS:	Silicone.
JAMB SEALS:	Stainless steel.
SLEEVE:	Minimum 20 GA. galvanized steel by 18" long (sizes greater than
	84" wide or 84" high require minimum 18 GA.).
CAULKING:	Hardcast irongrip 601 or UL-listed equivalent
ACTUATOR:	Electric or pneumatic. External left hand mounted as viewed
	from jackshaft side of damper.
FINISH:	Mill.

OPTIONS

Exact size (no undercut) Sleeves and transitions Actuators - 120V, 24V, 230V or pneumatic Right hand and/or internal actuator mounting locations (restrictions apply) Dual Position Indication (IDPI) switches Model SM-501 flow-rated smoke detector. Model 2151 no-flow smoke detector (12" minimum damper height) Momentary test switch Remote test box Copper tubing (for pneumatic actuators) Transformers Tab-lock retaining angles - 1 or 2 sets Stainless steel bearings Stainless steel axles Security bars Short-width (less than 8") and/or short-height (less than 6") transitions Round or oval transitions

NOTES

1. Nominal deductions will be made to the opening size given.

2. Dampers greater than or equal to 12" in height with factory mounted SM-501 smoke detectors require a minimum 19" deep sleeve (101/2" on the actuator side). Detectors will be mounted on the side of the damper opposite actuator.

3. Dampers less than 12" in height with factory mounted SM-501 smoke detectors require a minimum 20 deep sleeve (111/2" on the actuator side). Detectors will be mounted on the bottom or top of damper.

4 Smoke detectors can be ordered for field mounting with standard 18" deep sleeve.

5. Dampers for horizontal installation can only be mounted in a fire barrier constructed of masonry/ concrete materials.

6. Unless ordered with a smoke detector, the 3" sleeve setback on the non-jackshaft side will increase when sleeve lengths greater than 18" are ordered. Custom non-jackshaft side setback dimensions must be specified on order. When ordered with a smoke detector, additional sleeve length is added to jackshaft side. If ordered with smoke detector and additional sleeve length (beyond requirements of notes 2 and 3), additional sleeve length will be added to jackshaft side unless custom setback dimension is otherwise specified on order.

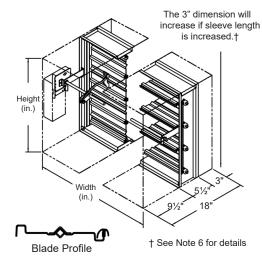
CLASSIFIED DYNAMIC SMOKE DAMPER LEAKAGE RESISTANCE CLASS I air balance FILE # R4708 Louvers

UNDERWRITERS LABORATORIES INC.®



This smoke damper meets the construction and performance requirements of:

- Underwriters Laboratories Inc. Standard 555S
- National Fire Protection Association Standards 80, 90A, 92 101 105
- ICC's International Building Code
- California State Fire Marshal Listing #3230-1328:106
- New York City MEA Listing 112-99-M
- Underwriters Laboratories Inc. Approved for dual direction airflow and dynamic conditions.
- · Underwriters Laboratories Inc. Classified for use in smoke control systems for Leakage Class I and 250°F or 350°F.
- · Actuators must be controlled by a smoke detection system.



DAMPER STRES

DAMPER SIZES				2000 fpr	3000 fpm, 4 in. w.g.				
Orientation	Horizontal & Vertical	Actuator	Horizontal & Vertical				Horizontal & Vertical		
Panels	Min. Panel Size	Response	Max Panel 250°	Max Panel 350°	Max Assy 250°	Max Assy 350°	Max Panel 250°	Max Assy 250°	
Rectangular	4"W x 4"H (8"W x 6"H frame)	PO/SC	36"W x 48"H	36"W x 48"H	144"W x 70"H 288"W x 35"H	128"W x 62"H 256"W x 31"H	36"W x 36"H	108"W x 36"H	
Rectangular	4"W x 4"H (8"W x 6"H frame)	SO/PC	36"W x 36"H	N/A	108"W x 36"H	N/A	N/A	N/A	
Round	4" dia. (8"W x 6"H frame)	PO/SC	34" dia.	34" dia.	68" dia.	60" dia.	34" dia.	N/A	
Oval	4"W x 4"H (8"W x 6"H frame)	PO/SC	36"W x 46"H	36"W x 46"H	45 sq.ft. 106"W x 68"H	106"W x 60"H	34"W x 34"H	106"W x 24"H	



Division of Mestek Member of AMCA

airbalance.com

For handwritten orders, use the schedule block on page 2.

In the interest of product development, Air Balance reserves the right to make changes without notice. 450 Riverside Dr • Wyalusing PA, 18853 • Phone 570-746-1888 • Fax 570-746-9286 AB-22-02-01

* Dampers smaller than minimum frame size require a transitions. Reference SD-TRFS.

** For sizes smaller than 16"w x 8"h, airfoil blades will be supplied.

MODEL S1

Smoke Damper ▲ Single Thickness Blades ▲ Leakage Class I ▲ 250°F or 350°F Rated ▲ Galvanized Steel

OPERATIONAL RATINGS

Maximum Differential Pressure: 4 in.wg

Maximum Face Velocity: 2000 fpm (3000 fpm for selected size/actuator combinations)

LEAKAGE RATINGS

UL Class I

4 cfm per sq.ft. maximum @ 1 in.wg

8 cfm per sq.ft. maximum @ 4 in.wg

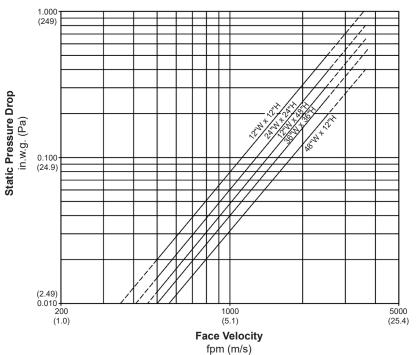
SOUND RATINGS

The Noise Criterion data below was tested in accordance with ASTM E477.99 in the center octave band.

Noise Criterion (NC)							
Damper	Velocity (fpm)						
Size	1000	2000	3000	4000			
12"W x 12"H	31	53	64	71			
24"W x 24"H	33	54	65	n/a			

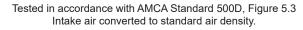
PRESSURE DROP

The pressure drop data shown below is based on laboratory conditions. The test setup does not take into account elbows or other duct fittings that are part of every actual duct system. The configuration of the actual duct system immediately upstream and downstream of the damper often contributes more pressure loss than the damper itself.





Air Balance certifies that the model S1 damper shown here is licensed to bear the AMCA seal. The ratings shown are based on tests and procedures performed in accordance with AMCA Publication 511 and comply with the requirements of the AMCA Certified Ratings Program. The AMCA Certified Ratings Seal applies to Air Performance Ratings only.



									(Å)	
Thom #	Qty	Damper Size	Horizontal	Vertical	250°F	350°F	Velocity	Pressure		
Item #			Orientation		Temp. Rating		Operational Rating		Union Made	
Arch. /	Eng.:				EDR:		ECN:		Job:	
Contr	actor:									
Pi	oject:				Date:		DWN:		DWG:	



airbalance.com