MODEL AC-53 - AC-54

Extruded Aluminum Damper ▲ 5" Deep ▲ 6" Single Thickness Blades ▲ Parallel (AC-53) or Opposed (AC-54)

STANDARD MATERIALS AND CONSTRUCTION

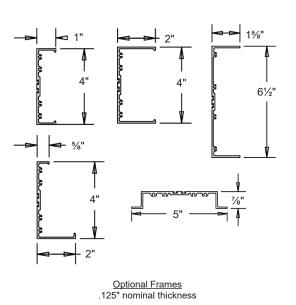
- **FRAME:** 5" deep x 12 GA. (.081" nominal) extruded aluminum. Hat channel with reinforcing bosses and groove inserts for silicone seals.
- **BLADE:** 6" wide x .125" thick (nominal) extruded aluminum. Single unit airfoil design, with the pin-lock an integral section within the blade core.
- SHAFTS: ½" dia. extruded aluminum, pin-lock design interlocking into blade section.
- **BEARINGS:** "Double-Sealed" type with celcon inner bearing on axle riding in polycarbonate outer bearing inserted in frame so that outer bearing cannot rotate. Axle bearings to be designed for no metal-to-metal or metal-to-bearing riding surfaces. Interconnecting linkage to have celcon bearings to eliminate friction in linkage.
 - **SEALS:** Extruded silicone rubber seals along blade edges and at jambs.
 - LINKAGE: Installed in frame, out of airstream. Installation of assist linkage shall be determined by the factory and installed as necessary. All hardware to be non-corrosive reinforced material or plated steel.
 - FINISH: Mill.

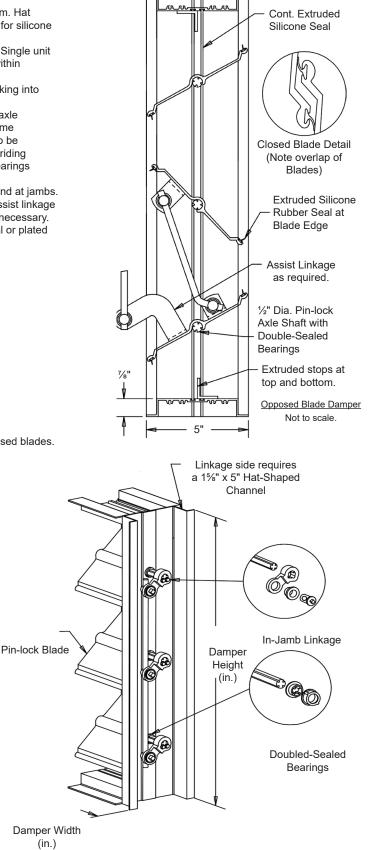
OPTIONS

Hand Quadrants 120V, 24V Electric, or Pneumatic Actuators Jackshafting Auxiliary Switch Explosion Proof Housing Clear anodize blades and frames (204-R1) 304 Stainless steel jamb linkage Stainless steel bearings Stainless steel jamb seals

NOTES

- 1. ¹/₄" nominal deduction will be made to the opening size given.
- 2. Please specify blade operation: AC-53 parallel blades or AC-54 opposed blades.
- 3. Approximate shipping weight is 5.5 lbs./sq.ft.





Parallel Blade Damper



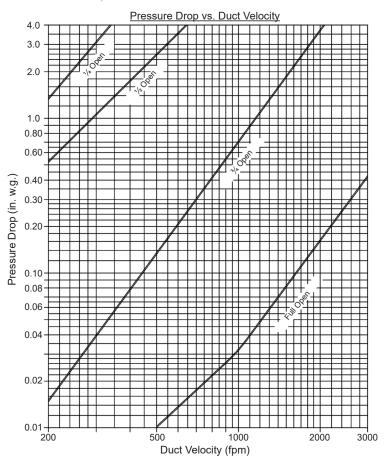
airbalance.com

For handwritten orders, use the schedule block on page 2.

In the interest of product development, Air Balance reserves the right to make changes without notice. 450 Riverside Dr • Wyalusing PA, 18853 • Phone 570-746-1888 • Fax 570-746-9286

PERFORMANCE DATA

Pressure drop ratings are based on AMCA Standard 500-D using test set-up Fig. 5.3 for damper installed with duct upstream and downstream. Static pressures are corrected to .075 lb/cu.ft. air density.



Air Leakage

Air Leakage ratings are based on AMCA Standard 500-D using test set-up Fig. 5.4. The test results indicate exceptional low leakage. Damper leakage performance meets specifications required less than ½% of 1% for damper range of sizes.

Maximum Damper Width	Maximum System Static Pressure	Maximum System Velocity	Air Leakage (CFM/sq.ft.)	
48"	2.0" w.g.	2000 FPM	7.5 CFM/sq.ft.	
36"	2.5 w.g.	2500 FPM	10.5 CFM/sq.ft.	
24"	2.5" w.g.	2.5" w.g. 2500 FPM 10.5 Cl		
12"	4.0" w.g.	3000 FPM	13.2 CFM/sq.ft.	

Item #	Qty	Damper Width	Damper Height	Union Made	
Arch. / Eng.:					
Contractor:					
Project:					
EDR:			ECN:	Job:	
Date:			DWN:	DWG:	



airbalance.com

450 Riverside Dr • Wyalusing PA, 18853 • Phone 570-746-1888 • Fax 570-746-9286 AB-01-03-01